

Internal Quality Assurance Cell (IQAC) Govt. College Malappuram

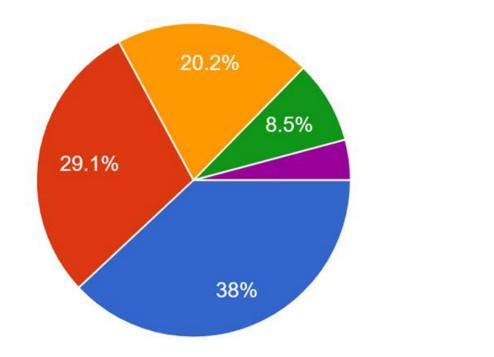
STUDENTS SATISFACTION SURVEY

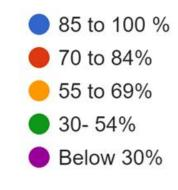
CONCLUSION

The feedback of students satisfaction survey are taken ,analysed and were decided in college council and the very next IQAC meeting The college council and IQAC recommended:

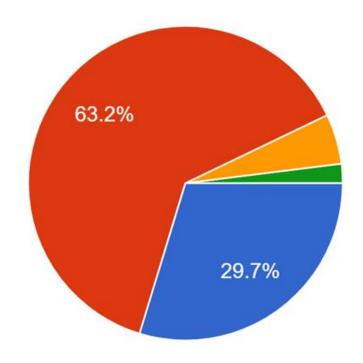
- · Encourage students for internship and Field works.
- To provide a discussion after assignment submission.
- · To be aware of students concern about covering syllabus.

1. How much of the syllabus was covered in the class? 505 responses





2.How well did the teachers prepare for the classes? 505 responses



4 –Thoroughly

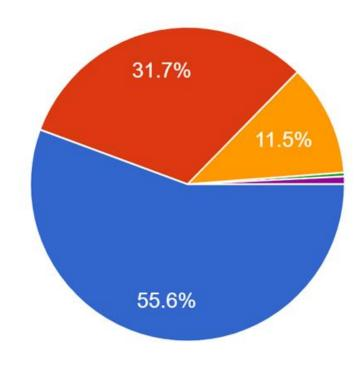
3 – Satisfactorily

2 – Poorly

1 – Indifferently

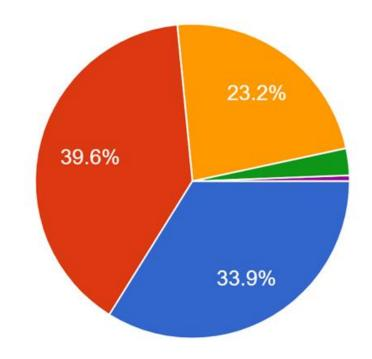
0 – Won't teach at all

3. How well were the teachers able to communicate? 505 responses



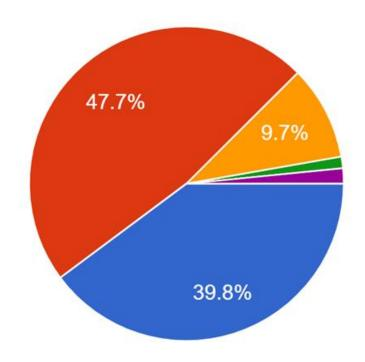
- 4 Always effective
- 3 Sometimes effective
- 2 Just satisfactorily
- 1– Generally ineffective
- 0– Very poor communication

4. The teacher's approach to teaching can best be described as 505 responses





5. Fairness of the internal evaluation process by the teachers. 505 responses



4 – Always fair

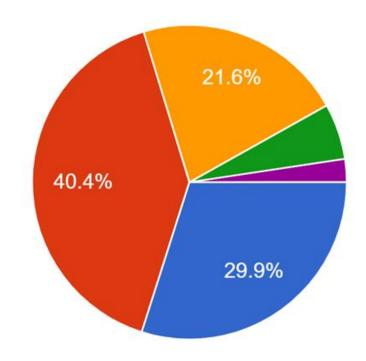
3 – Usually fair

2 – Sometimes unfair

1 – Usually unfair

0– Unfair

6. Was your performance in assignments discussed with you? 505 responses



4 – Every time

3 – Usually

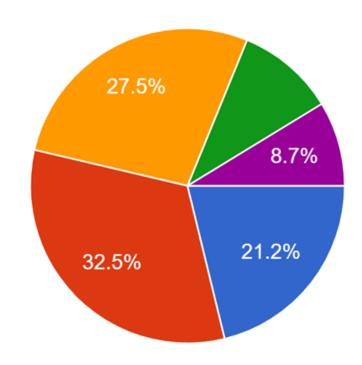
2 – Occasionally/Sometimes

1 – Rarely

0- Never

7. The institute takes active interest in promoting internship, student exchange, field visit opportunities for students.

505 responses



4 – Regularly

3 – Often

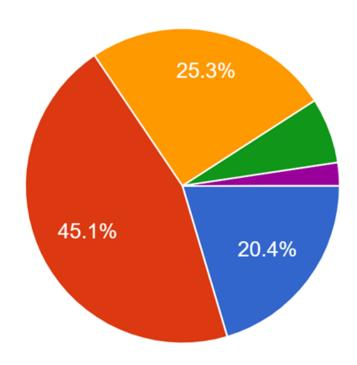
2 – Sometimes

● 1 – Rarely

0– Never

8. The teaching and mentoring process in your institution facilitates you in cognitive, social and emotional growth.

505 responses



4 – Significantly

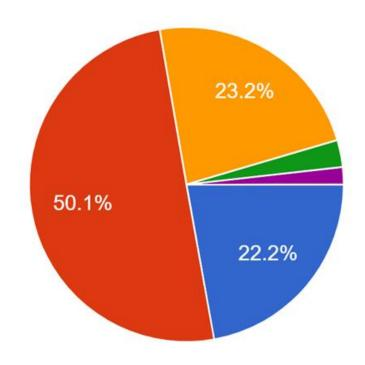
3 – Very well

2 – Moderately

● 1 – Marginally

0– Not at all

9. The institution provides multiple opportunities to learn and grow. 505 responses



4 – Strongly agree

3 – Agree

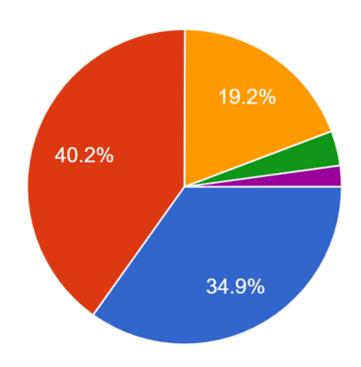
2 – Neutral

● 1 – Disagree

0– Strongly disagree

10. Teachers inform you about your expected competencies, course outcomes and programme outcomes

505 responses



● 4 – Every time

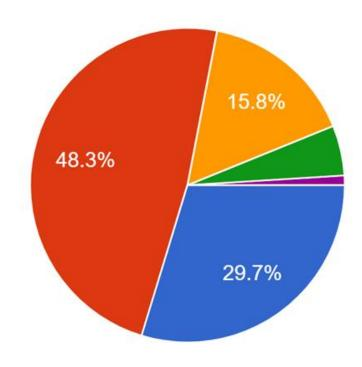
3 – Usually

2– Occasionally/Sometimes

1 – Rarely

0– Never

11. Your mentor does a necessary follow-up with an assigned task to you. 505 responses



4 – Every time

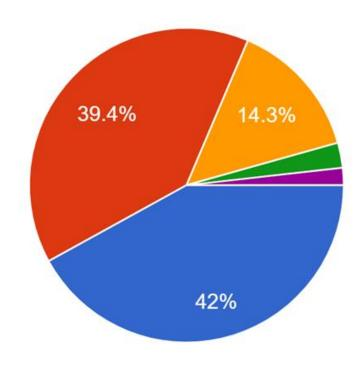
3 – Usually

2 – Occasionally/Sometimes

1 – Rarely

0 – I don't have a mentor

12. The teachers illustrate the concepts through examples and applications. 505 responses



4 – Every time

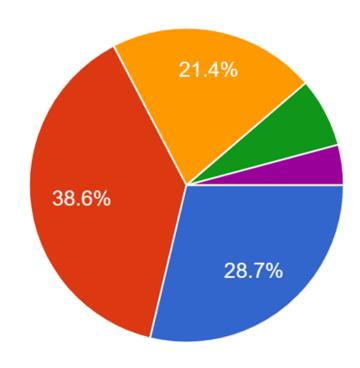
3 – Usually

2 – Occasionally/Sometimes

1– Rarely

0 – Never

13. The teachers identify your strengths and encourage you with providing right level of challenges 505 responses



4 – Fully

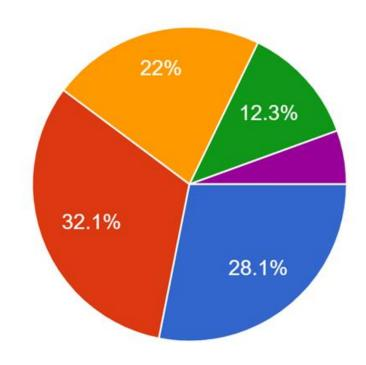
3 – Reasonably

2 – Partially

● 1 – Slightly

0– Unable to

14. Teachers are able to identify your weaknesses and help you to overcome them. 505 responses



● 4 – Every time

3 – Usually

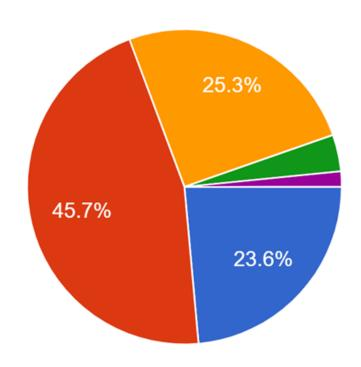
2 – Occasionally/Sometimes

1 – Rarely

0 – Never

15. The institution makes effort to engage students in the monitoring, review and continuous quality improvement of the teaching learning process

505 responses



4 – Strongly agree

3 – Agree

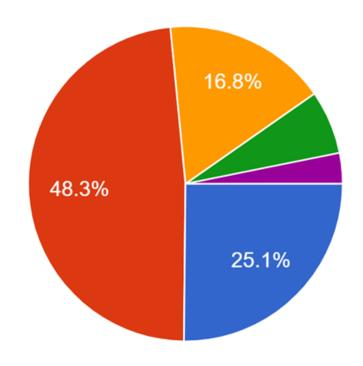
2 – Neutral

● 1 – Disagree

0 – Strongly disagree

16. The institute/ teachers use student centric methods, such as experiential learning, participative learning and problem solving methodologies for enhancing learning experiences.

505 responses



● 4 – To a great extent

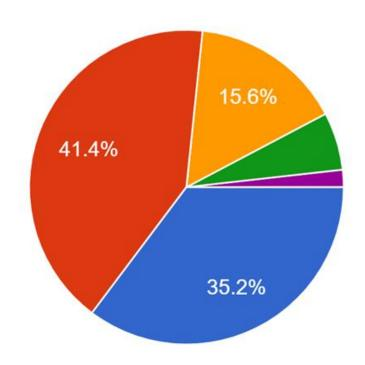
3 – Moderate

2 – Some what

● 1 – Very little

0 – Not at all

17. Teachers encourage you to participate in extracurricular activities. 505 responses



4 – Strongly agree

3 – Agree

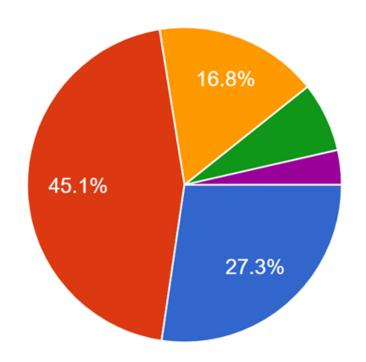
2 – Neutral

1 – Disagree

0 – Strongly disagree

18. Efforts are made by the institute/ teachers to inculcate soft skills, life skills and employability skills to make you ready for the world of work.

505 responses



4 – To a great extent

3 – Moderate

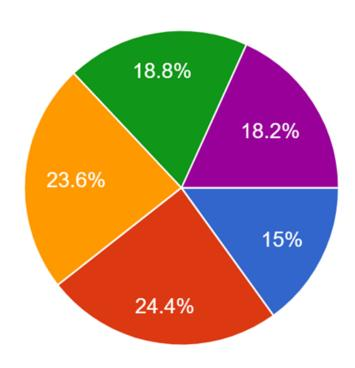
2 – Some what

● 1 – Very little

0 – Not at all

19. What percentage of teachers use ICT tools such as LCD projector, Multimedia, etc. while teaching.

505 responses



● 4 – Above 90%

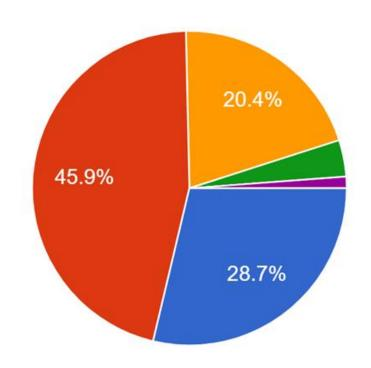
3 - 70 - 89%

2 - 50 - 69%

■ 1 – 30 – 49%

0 – Below 29%

20. The overall quality of teaching-learning process in your institute is very good. 505 responses



4 –Strongly agree

3 – Agree

2 – Neutral

● 1 – Disagree

0 – Strongly disagree